

Automatic Control Technology TEMPERATURE CONTROL

Company with Quality Management System Certified by DNV = ISO 9001/2015=

This laborate designed for study of

Automatic control technology is a wide generic term covering the operation and regulation of processes without continuous direct human intervention.
This laboratory has been designed to introduce the fundamentals.

The end user has the possibility to perform the control of variables such as temperature, light, level, flow and DC motor in different ways as PID, open loop, closed-loop, continuous and discontinuous. Its architecture is very easy and modular allowing the user to both learn the concepts in a simple way and to create new ones.

Beside this trainer we have realized a compact board that allows to study the processes and the controllers, all in one unit, complete with data acquisition and processing software for Windows.

CE

This laboratory is designed for the study of temperature control application to allow the student a practical training, based on the performance of guided experiments. Industrial type components are educationally adapted by using a modular panel system to allows easy step by step assembling, from the simplest circuit to the most complex system. This trainer has a modular structure and it consists of didactic panels installed on a vertical frame. It is supplied with a theoretical and practical manual.

TEMPERATURE CONTROL



The modularity of this didactic system can give the students a direct and immediate approach to the topics, offering the opportunity to study various subjects, performing several experiments.

- •Two position controller in the temperature process
- •Two position controller with delayed feedback in the temperature process
- •Two position controller with elastic feedback in the temperature process
- •Three range controller in the temperature process
- •P, PI and PID controls of the temperature process using the CHR method



IT.96ATC-85 TEMPERATURE CONTROL SYSTEM

- With suitable sensor: 10100°C
- Feedback signal:
 - o 2 mA / 10 °C
 - o 1 V / 10 °C
- Apparent dead time TU: about 10 s
- Compensation time TG: about 120 s

Copyright © 2008 - italtec T.T.S. Srl All right Reserved

Ci riserviamo di apportare modifiche e migliorie senza preavviso We reserve the right to change these specifications without notice Photos et données techniques susceptible de modifications sans avis

italtec Technical Training Systems S.R.L.

20129 – MILANO – ITALIA – Viale Regina Giovanna, 35 Tel. +39 02 90 721 606 – Fax. +39 02 90 720 227



Automatic Control Technology TEMPERATURE CONTROL

Company with Quality Management System Certified by DNV = ISO 9001/2015=

IT.96ATC-TM

Automatic control technology is a wide generic term covering the operation and regulation of processes without continuous direct human intervention.
This laboratory has been designed to introduce the fundamentals.

The end user has the possibility to perform the control of variables such as temperature, light, level, flow and DC motor in different ways as PID, open loop, closed-loop, continuous and discontinuous. Its architecture is very easy and modular allowing the user to both learn the concepts in a simple way and to create new ones.

Beside this trainer we have realized a compact board that allows to study the processes and the controllers, all in one unit, complete with data acquisition and processing software for Windows.






IT.96ATC-22 PID CONTROLLER

This module can simulate a standard industrial controller for use as P, PI, PD or PID regulator in automatic closed-loop control systems.

Controller continuously adjustable parameters:

- proportional gain Kp = 0 . . . 1000
- integral action time TI = 1 ms . . . 100 s
- differential action time TD = 0.2 ms . . . 20 s



IT.96ATC-84 POWER AMPLIFIER

- Power supply: +15 V; 0 V; -15 V
- Signal voltage range: -10V, ..., +10V
- Output voltage:
 - o -10 V +10 V to ground
 - o 0 ±20 V symmetrically
- Max. output power: 30 W

IT.96ATC-74 SUMMING POINT - 5 INPUTS

• Gain factor = 1



IT.96ATC-75 SIMULATED CONTROLLED SYSTEM

- Input summing point: 2 inputs
- Proportional gain
- Time constant

IT.96ATC-78
MANUAL/AUTOMATIC SWITCH



IT.96ATC79 Two Position Controller

Two position controller for discontinuous closed loop control systems. It is provided with an input summing point to which the reference variable (non inverting input) and the controlled variable (inverting input) are connected. By means of two led the binary state of the controller, whose hysteresis can be changed, is visualized. It is provided with two binary outputs at different voltages.

- Power supply: +15 V; 0 V; -15 V
- Input summing point
- Signal voltage range: -10V, ..., +10V
- Output voltages: 0/+5 V; 0/+10 V
- Adjustable hysteresis: 0 ± 2.5 V

Copyright © 2008 – italtec T.T.S. Srl All right Reserved

Ci riserviamo di apportare modifiche e migliorie senza preavviso We reserve the right to change these specifications without notice Photos et données techniques susceptible de modifications sans avis

italtec Technical Training Systems S.R.L.

20129 – MILANO – ITALIA – Viale Regina Giovanna, 35 Tel. +39 02 90 721 606 – Fax. +39 02 90 720 227

e-mail: italtec@italtec.it <u>www.italtec.it</u>



Automatic Control Technology TEMPERATURE CONTROL

Company with Quality Management System Certified by DNV = ISO 9001/2015

IT.96ATC-TM

Automatic control technology is a wide generic term covering the operation and regulation of processes without continuous direct human intervention. This laboratory has been designed to introduce the fundamentals.

The end user has the possibility to perform the control of variables such as temperature, light, level, flow and DC motor in different ways as PID, open loop, closed-loop, continuous and discontinuous. Its architecture is very easy and modular allowing the user to both learn the concepts in a simple way and to create new ones.

Beside this trainer we have realized a compact board that allows to study the processes and the controllers, all in one unit, complete with data acquisition and processing software for Windows.





IT.96ATC-14 VOLTAGE REFERENCE GENERATOR

Output voltage: 0...+10 V and -10 V ...+10 V

Power supply: +15 V / 0 V / - 15V

IT.96ATC-13 DC POWER SUPPLY

Output voltages: +15V / 0 V / - 15V

Output current: 2-3 A



IT.96USB Data acquisition / control unit

Interface unit: used to interconnect real world signals to a data acquisition system.

- Power supply from USB, < 100mA
- 2 relay outputs
- 2 analogue outputs, serial 8 bit D/A converter
- Output: -10/+10 V
- 8 analogue inputs, 12 bit A/D converter
- Input: -10/+10 V
- Max speed of conversion: 10 kHz




IT.96MSW Software

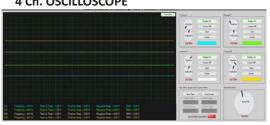
To generate the control signals and to acquire and visualize the signals and the wave forms to be analyzed.


- Input/Output Control window.
- Signal Generator window (continuous, square wave, ramp, triangular, sinusoidal, pulse).
- 3 trace Oscilloscope window with continuous, single and trigger control operation.
- 4 channel Chart Recorder window.
- Window with I/O controls for setting and visualizing the signals.

FUNCTION GENERATOR



4 Ch. OSCILLOSCOPE





IT.96ATC2P Single Pole Pushbutton

Plug-in element, switch load 2 A, 250 V.

IT.96ATC2S Single Pole Switch

· Plug-in element, normally open, switch load 2A. 250V.

Copyright © 2008 - italtec T.T.S. Srl All right Reserved

Ci riserviamo di apportare modifiche e migliorie senza preavviso We reserve the right to change these specifications without notice Photos et données techniques susceptible de modifications sans avis

italtec Technical Training Systems S.R.L.

20129 - MILANO - ITALIA - Viale Regina Giovanna, 35 Tel. +39 02 90 721 606 - Fax. +39 02 90 720 227

e-mail: italtec@italtec.it www.italtec.it